

The difference is measurable[®]





HIGH CAPACITY SYSTEMS

Up to 5000 kN





Instron 8808

Instron 8806

Instron 8805

Instron 8803

Instron high capacity systems are servohydraulic fatigue testing systems that perform high force static and dynamic tests on specimens up to 5000 kN. These machines use the same software, electronics, and interfaces as all of our general hydraulic fatigue machines, which ensures continuity and consistent experience across machines in your laboratory. Instron will also provide support from dedicated project engineers to design and manufacture high capacity machines and accessories to meet your needs.

COMMON FEATURES

- · High-stiffness, precision aligned load frame with induction hardened chrome plated columns and actuator in upper crosshead
- Designed for both dynamic and static testing on a variety of materials and components
- · Choice of actuator stroke, hydraulic configuration, and dynamic performance to suit the application
- T-Slot base and other test space configurations available
- · Adjustable upper crosshead with hydraulic lifts and lock fitted as standard with optional Telescopic lift cylinders on some models
- Patented Dynacell[™] Advanced dynamic force rated load cell up to 2500 kN
- Pressure transducers for load measurement available as an alternative for larger capacities
- Compatible with a range of high capacity grips, fixtures, environmental chambers, video extensometers, protective enclosures, and other accessories

OUR RANGE

- 2-column 8803 system is rated at ±500 kN (±110 kip)
- 4-column 8805 system is rated at ±1000 kN (±220 kip)
- 4-column 8806 system is rated at ±2500 kN (±560 kip)
- 4-column 8808 system is rated at ±5000 kN (±1100 kip)

CONTROLLER AND SOFTWARE

The Instron high capacity machines are supplied with a digital 8800MT controller that provides consistent user experience across all Instron fatigue systems. The 8800MT controller features automatic loop tuning, amplitude control specimen protect, 19-bit resolution across the full range of transducers, and adaptive control technology. It also allows access to WaveMatrix[™] 2 Dynamic Testing Software, Bluehill® Software for static tests, and other application specific software, such as the Low Cycle Fatigue or Fracture Mechanics suite.

HIGH CAPACITY FATIGUE TESTING

Materials can fail prematurely if they are exposed cyclic loading for a certain period of time, even if the operating stress profile is lower than the yield stress, this is known as fatigue. It is one of the main focuses in material testing in terms of determining a product's life cycle, and it provides insight into how the materials will fail, allowing engineers to take this information into account when designing a product.

Fatigue rated testing machines are used to perform fatigue tests. They can characterize the fatigue life of different materials, verify computational life cycle models of materials and ensure components behave accordingly under cyclic loading. The dynamic capacity required to test high-performance metals and engineering alloys is significantly higher than that of compliant polymers, bringing the need for high capacity fatigue systems that have enough dynamic load capacity to test a wide range of old and newly developed metals, alloys and components.

HIGH CAPACITY FATIGUE APPLICATIONS AND RESEARCH AREAS INCLUDE:

- Characterization of high-performance materials under cyclic loading
- Determining the cumulative damage of components
- · Weight reduction of components
- Microstructure refinement of spring steel
- Thermally induced strain and stress profiles of materials

WHY CHOOSE INSTRON?

For testing at forces of 500 kN and above, Instron provides a range of servohydraulic machines up to 5000 kN for testing of a wide range of high-performance materials. These machines use the same software, electronics, and interfaces as all of our hydraulic fatigue machines, which ensures continuity and consistent experience across machines in your laboratory.

The challenges involved with purchasing and installing a machine of this size are very different from those of a more common, lower load capacity fatigue machine. We have an expert team of experienced project engineers who will support you from the initial configuration process through to the final installation and acceptance testing.

If you are interested in high-frequency performance, Instron also offers high performance, seal-less actuators for high capacity testing.



BENEFITS

- Hydraulic actuators with hydrostatic bearings for axial alignment and sideload protection operating at 210 bar and a seal-less 280
 bar actuators for high performance and high lateral stiffness, depending on your testing requirement
- Hydraulic crosshead lifts and clamps, allowing easy and accurate adjustment of daylight depending on the size of fixtures and specimen
- Versatile test space with a t-slot table for component tests
- Same controls and software as lower capacity general fatigue machines, giving a seamless transition between different systems
- Actuator in upper crosshead with IGUS chain hose management to prevent overhanging cables around the machine

NO SPECIAL TRAINING NEEDED

While the high capacity machines are significantly larger than most hydraulic test frames, which prompts a different specimen handling procedure with the larger sized specimens and accessories, the machines are compatible with the same electronics, software and user interfaces as any of our hydraulic fatigue machines. There will be a seamless transition between smaller capacity machines to these high capacity machines with our user-friendly software packages.

- Easy access to frame and grip controls from the workstation
- WaveMatrix[™]3 Software for block loading cyclic fatigue test
- Bluehill® Universal for static tensile and compression testing

INSTRON DEDICATED PROJECT SUPPORT

Instron offers a range of high capacity frames to meet the needs of your test and a dedicated project engineer to assist you along the purchasing process and system handover. The frame itself can be configured with a T-Slot table to suit larger component testing or with a load string to suit your test specimens. All of our high capacity frames include an IGUS chain hose management system or other dedicated hose management systems for larger machines to ensure ease of crosshead adjustment while maintaining a test space free of overhanging hoses.

HIGH CAPACITY LOAD STRINGS FOR YOUR APPLICATION

As well as providing comprehensive support throughout the specification, design, and installation of your high capacity machine, Instron will be able to provide a range of high capacity accessories to support your testing application.

- · High Capacity Compression Platens
- 1 MN R-Curve 16" Panel Grips
- · 2.5 MN Side-Action Hydraulic Grips







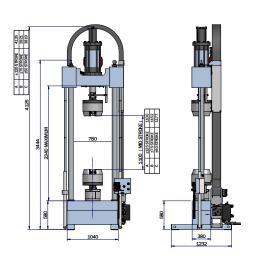
High Capacity Compression Platens

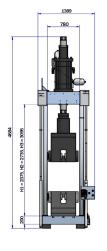
1 MN R-Curve 16" Panel Grips

2.5 MN Side-Action Hydraulic Grips

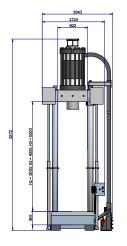
FRAME SPECIFICATIONS		8803 (H1)	8803 (H2)	8803 (H3)	8805 (H1)	8805 (H2)	8805 (H3)	8806 (H1)	8806 (H2)	8806 (H3)
Daylight Opening (Maximum Between Table and Crosshead)	mm	1890	2330	2690	2375	2735	3095,	3000	4000	5000 ₁
	in	58	75	89,	93.5	108	122,	118	157	197,
Dynamic Load Capacity	kN		±500			±1000			±2500	
	kip		±110			±220			±560	
Actuator Stroke (Total)	mm	250			250			250		
	in	9.8			9.8			9.8		
Configuration		Twin-Column High-Stiffness Load Frame with Actuator in Upper Crosshead 4-Column High-Stiffness Load Fra					ss Load Fran	ame with Actuator in Upper Crosshead		
Lifts and Locks		Hydraulically-Powered Lifts and Locks						Hydraulically-Powered Lifts and Locks (Telescopic lift cylinders as an option)		
Load Cell		Patented₂ DynaceII [™] Fatigue-Rated Load Cell Mounted to Upper Crosshead with Capacity to Suit Actuator								
Load Weighing Accuracy		±0.5% of Indicated Load or ±0.005% of Load Cell Capacity (1-100%), Whichever is Greater								
Operating Environment		+10 to +38°C (+50 to +100°F) with 10 to 90% Humidity Non-Condensing								
Hydraulic Pressure Supply (Required)	bar	•	207		•	207			207	
	psi		3000			3000			3000	
Frame Stiffness (At 1 m Daylight)	kN/mm		1066			2102			4200	
Frame Weight (Approximate guidance only)	kg		2450			6500			16000	
	lb		5396			14300			35300	

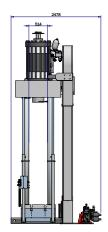
3) T-slot table options available for all machines
Note: For specification of 8808 machine (±5000 kN/±1100 kip), please consult Instron.











8803 Technical Drawing 8805 Technical Drawing

8806 Technical Drawing

www.instron.com



Worldwide Headquarters 825 University Ave, Norwood, MA 02062-2643, USA Tel: +1 800 564 8378 or +1 781 575 5000 European Headquarters Coronation Road, High Wycombe, Bucks HP12 3SY, UK Tel: +44 1494 464646

¹⁾ Height Options 2) US Patent Number 6508132